BPL-90



Description

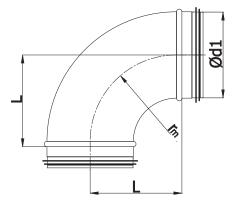
Pressed bends are designed for building ventilation systems based on spiral and plain ducts. Seam welds provide air tightness class D without the need to use any other sealants. In ventilation and heat recuperation systems, the double EPDM gasket provides air tightness class D according to EN 12237. The piece is connected with a duct by inserting one into the other. The pressed form of the ventilation piece helps to reduce the flow resistance and the pressure loss.



There is also available version with a female end - BPFL code or with two female ends - BPFF code.

Available materials - Product code example BPL-90-... - galvanized steel sheet

Product code example Product code: BPL - aaa - 90 type Ød angle



 $r_m \approx 1 \times d_1$

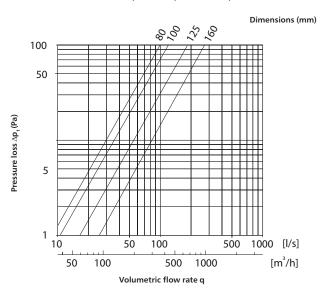
Ød _{1 nom}	L	Weight
(mm)	(mm)	(kg)
80	80	0.3
100	100	0.4
125	125	0.6
140	135	0.8
150	150	0.9
160	160	1.0
180	175	1.2
200	200	1.5
250	250	2.4

Technical specifications for 90° pressed and segmented bends

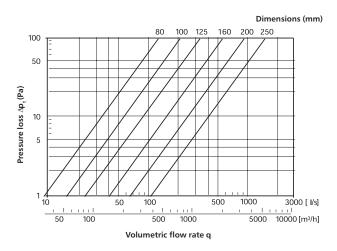
BPKL/BPL/BPDL/BSKL/BSL/BSDL

Technical specifications

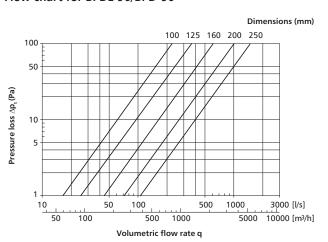
Flow chart for BPKL-90/BPK-90/BPKFL-90/BPKF-90



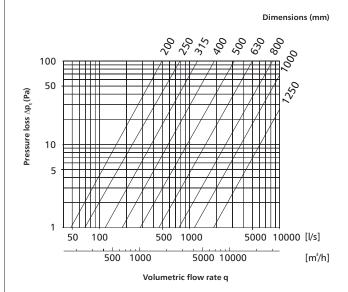
Flow chart for BPL-90/BP-90/BPL-K-90/BP-K-90



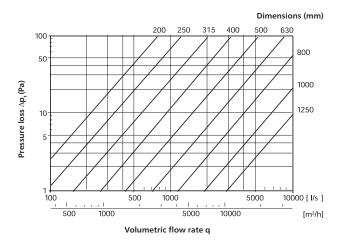
Flow chart for BPDL-90/BPD-90



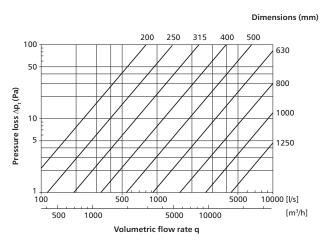
Flow chart for BSKL-90/BSK-90



Flow chart for BSL-90/BS-90



Flow chart for BSDL-90/BSD-90



Pressed bends with gaskets

BPL-45



Description

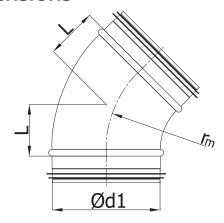
Pressed bends are designed for installation of SPIRAL ducts and plain ducts. Seam welds provide air tightness class D without the need to use any other sealants. In ventilation and heat recuperation systems, the double EPDM gasket provides air tightness class D according to EN 12237. The piece is connected with a duct by inserting one into the other. The pressed form of the ventilation piece helps to reduce the flow resistance and the pressure loss.



There is also available version with a female end - BPFL code or with two female ends - BPFF code

Available materials - Product code example BPL-...-45 - galvanized steel sheet

Product code example Product code: BPL - aaa - 45 type Ød, angle



$$r_m \approx 1 \times d_1$$

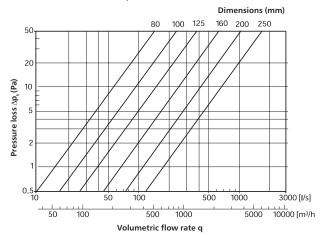
Ød _{1 nom}	L	Weight
(mm)	(mm)	(kg)
80	41	0.2
100	41	0.3
125	52	0.4
140	56	0.4
150	62	0.6
160	66	0.6
180	75	0.7
200	83	0.9
250	104	1.3

Technical specifications for 45° pressed and segmented bends

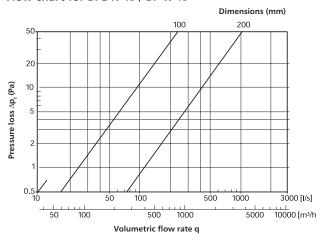
BPL/BP/BPL-K/BP-K/BPDL/BPD/BSL/BS

Technical specifications

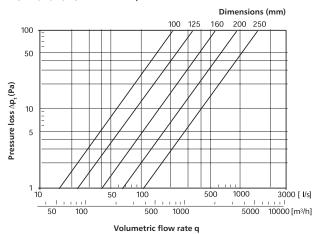
Flow chart for BPL-45 / BP-45



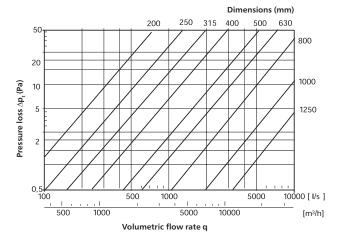
Flow chart for BPL-K-45 / BP-K-45



Flow chart for BPDL-45 / BPD-45



Flow chart for BSL-45 / BS-45



BPL-30/BP-30



Description

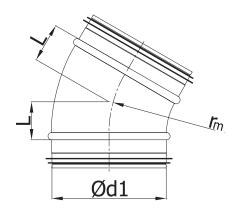
Pressed bends are designed for installation of spiral ducts and plain ducts. Seam welds provide air tightness class D without the need to use any other sealants. The double EPDM gasket in the BPL version provides air tightness class D according to EN 12237 for ventilation and recuperation systems. The piece is connected with a duct by inserting one into the other. The pressed form of the ventilation piece helps to reduce the flow resistance and the pressure loss. Custom bending angles of the pressed bends are available on request.



There is also available version with a female end - BPFL code or with two female ends - BPFF code.

Available materials - Product code example BPL-30-... – galvanized steel sheet

Product code example Product code: BPL - aaa - 30 type Ød, angle



 $r_m \approx 1 \times d_1$

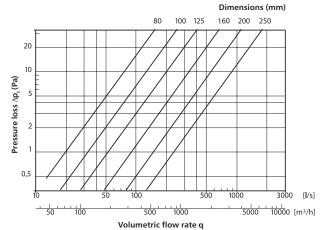
Ød _{1 nom}	L	Weight
(mm)	(mm)	(kg)
80	27	0.20
100	27	0.30
125	33	0.30
140	36	0.40
150	40	0.40
160	43	0.50
180	48	0.60
200	54	0.70
250	67	1.40

Technical specifications for 30° pressed and segmented bends

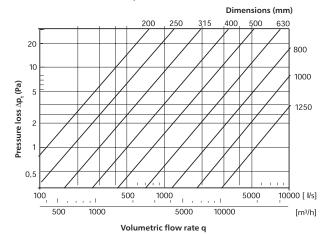
BPL/BP/BSL/BS/

Technical specifications

Flow chart for BPL-30 / BP-30



Flow chart for BSL-30 / BS-30



Pressed bends

BPL-15/BP-15



Description

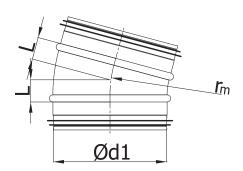
Pressed bends are designed for installation of spiral ducts and plain ducts. Seam welds provide air tightness class D without the need to use any other sealants. The double EPDM gasket in the BPL version provides air tightness class D according to EN 12237 for ventilation and recuperation systems. The piece is connected with a duct by inserting one into the other. The pressed form of the ventilation piece helps to reduce the flow resistance and the pressure loss. Custom bending angles of the pressed bends are available on request.



There is also available version with a female end - BPFL code or with two female ends - BPFF code.

Available materials - Product code example BPL-15-... - galvanized steel sheet

Product code example Product code: BPL - aaa - 15 type Ød, angle



$$r_m \approx 1 \times d_1$$

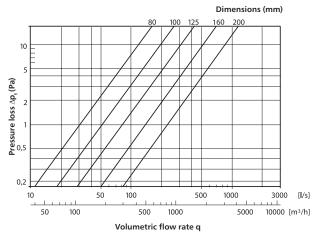
Ød _{1 nom}	L	Weight
(mm)	(mm)	(kg)
80	13	0.20
100	13	0.30
112	16	0.30
125	16	0.30
140	18	0.40
150	20	0.40
160	21	0.50
180	23	0.60
200	26	0.60

Technical specifications for 15° pressed and segmented bends

BPL/BP/BSL/BS

Technical specifications

Flow chart for BPL-15 / BP-15



Flow chart for BSL-15 / BS-15

